H-1

American Standard 2 & 3 HANDLE TUB & SHOWER FITTINGS • SHOWER HEADS

OLYMPIA TWO HANDLE BATH & SHOWER FITTINGS

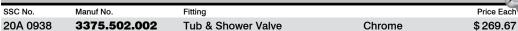
- 1WASHER LESS CARTRIDGE OPERATION BUILT-IN TRANSFER VALVE
- •1/2" NPT FEMALE THREADED INLETS •2 LEVER HANDLES •1/2" IPS TUB WITH 51/4" REACH
- •SINGLE FUNCTION STANDARD 21/4" SHOWERHEAD •2.5 GPM •ARM & FLANGE

SSC No.	Manuf No.	Fitting		Price Each
20A 0925	P-1232-BN	Shower Only	Brushed Nickel	\$ 104.49
20A 0930	P-1230-BN	Tub & Shower Valve	Brushed Nickel	111.97
20A 0934	P-1231-BN	Tub Only	Brushed Nickel	119.97



COLONY SOFT THREE HANDLE BATH & SHOWER FITTINGS

•1/4 TURN WASHERLESS CERAMIC DISC VALVE CARTRIDGES
•1/2" NPT FEMALE THREADED INLETS & OUTLETS •CAST BRASS BODY ON 8" CENTERS
•LEVER HANDLE •"EASY CLEAN" SHOWERHEAD WITH 2.5 GPM FLOW RESTRICTOR





SPECTRA® DUO

DUO HANDHELD 4-FUNCTION 2-IN-1 SHOWER HEAD

•WIDE SHOWERHEAD & HAND SHOWER COMBO •DIVERTPADDLE FOR EASY SWITCH BETWEEN SPRAY HEADS •AQUATOGGLE EASILY CHANGES SPRAYS FOR HANDSHOWER •DOCK-TITE DOCKS SHOWER HEAD MAGNETICALLY •4 SPRAY PATTERNS TO FIT A VARIETY OF NEEDS: •DRENCH •SENSITIVE •MASSAGE •POWERWASH WIDE SPRAY

SSC No. Manuf No Finish Price Each Fittina 9038254,295 20B 0231 **Shower Head Brushed Nickle** \$ 177.22

EASY CLEAN POLISHED CHROME SINGLE FUNCTION SHOWER HEAD



SSC No.	Manuf No.	Price Each
20A 0230	M953550.0020A	\$15.18



December 1, 2023

H-1A

American Standard **SINGLE HANDLE TUB & SHOWER VALVES**

NOTE: SOME VALVES DO NOT COME **COMPLETE. THE VALVE BODY & TRIM KITS ARE SOLD** SEPARATELY.



ROUGH-IN VALVE BODY









HAMPTON®

PRESSURE BALANCED BATH & SHOWER FITTINGS

- •20 GPM @60 PSI PRESSURE-BALANCED MIXING VALVE CYCLES FROM "OFF" TO "COLD" TO "WARM" TO "HOT"
- •20 GPM @60 PSI HIGH TEMP LIMIT STOP •CERAMIC DISC VALVING WITH BACK-TO-BACK CAPABILITY • SOLID BRASS VALVE BODY WITH 1/2" DIRECT SWEAT INLETS • SLIP ON DIVERTER SPOUT
- SHOWERHEAD WITH 2.5 CPM/9.51 /MIN ELOW RESTRICTOR METAL LEVER HANDLE

SHOWEIGHEAD WITH	2.5 GF W/9.5L/WIN I LOW NESTRICION	WILLIAL LLVLII HARDLL	
Manuf No	Eitting	Einich	Drio

Price Each SSC No. Fitting 20A 1880 T215.730.002 **Tub & Shower Trim Only** Chrome \$ 172.68



RELIANT 3®

PRESSURE BALANCED BATH & SHOWER FITTINGS

- •TRIM KITS WITH METAL WALL ESCUTCHEION •METAL LEVER HANDLE •"EASY CLEAN" SHOWERHEAD
- •SHOWER ARM & FLANGE •SLIP-ON DIVERTER SPOUT •VALVE BODY WITH CERAMIC DISC VALVE CARTRIDGE •VOLUME CONTROL & HOT LIMIT SAFETY STOP •SOLID BRASS VALVE BODY WITH 1/2" INLETS & OUTLETS •VALVE TRIM SOLD SEPARATELY

SSC No.	Manuf No.	Fitting	Finish	Price Each
20A 2881	TU385.501.002	Shower Trim Only	Chrome	\$ 145.86
20A 2910	T385.502.002	Tub & Shower Trim Only	Chrome	135.31







For More Information On These Products Or On Products Not Listed, Call Salina Supply Company At (785) 823-2221

DELANCEY®

PRESSURE BALANCED BATH & SHOWER TRIM KITS

- •LEVER HANDLE •WATER-SAVING 4-FUNCTION SHOWERHEAD •SHOWER ARM & FLANGE
- •MAX 1.8 GPM •INTEGRATED CHECK VALVES •ADJUSTABLE HOT LIMIT SAFETY STOP
- **COMBINATION CERAMIC DISC MIXING VALVE & CERAMIC BALANCING SPOOL** ONE-PIECE CARTRIDGE BACK-TO-BACK CAPABILITY

SSC No.	Manuf No.	Fitting	Finish	Price Each
20A 2916	TU052.501.002	Shower Trim Only	Chrome	\$ 176.92
20A 2922	TU052.502.002	Tub & Shower Trim Only	Chrome	205.65
20A 2919	TU052.501.295	Shower Trim Only	Satin Nickel	\$ 294.47
20A 2925	TU052502.295	Tub & Shower Trim Only	Satin Nickel	289.31



American Standard SINGLE HANDLE TUB & SHOWER VALVES • ROMAN TUB FILLER

NOTE: SOME VALVES DO NOT COME **COMPLETE. THE VALVE BODY & TRIM KITS ARE SOLD** SEPARATELY.









COMPLETE VALVE

COLONY®

PRESSURE BALANCED BATH & SHOWER FITTINGS

- •LEVER HANDLE •CAST BRASS BODY •WASHERLESS CERAMIC DISC VALVE CARTRIDGE •BACK-TO-BACK CAPABILITY •HOT LIMIT SAFETY STOP •1/2" DIRECT SWEAT INLETS & OUTLETS •CYCLES FROM "OFF" TO "COLD" TO "WARM" TO "HOT" •2.5 GPM MAX •"EASY CLEAN" SHOWERHEAD

•PRESSURE BALANCING CARTRIDGE MAINTAINS CONSTANT OUTPUT TEMPERATURE

SSC No.	Manuf No.	Fitting	Finish	Price Each
20A 2680	T371.120.002	Valve Trim Only	Chrome	\$33.47
20A 2710	T372.120.002	Shower Trim Only	Chrome	58.25
20A 2740	T375.120.002	Tub & Shower Diverter Trim	Chrome	76.46



COLONY PRO®

PRESSURE BALANCED BATH & SHOWER FITTING

- •ONE-PIECE CARTRIDGE •DOUBLE CERAMIC PRESSURE BALANCE CARTRIDGE •INTEGRATED CHECK VALVES
- •CERAMIC DISC MIXING VALVE •CERAMIC BALANCING SPOOL ADJUSTABLE HOT LIMIT SAFETY STOP
 •BACK-TO-BACK CAPABILITY •LEVER HANDLE •WATER SAVING 33/4" SHOWERHEAD •DIVERTER TUB SPOUT

•1.75 GPM MAX •FOR USE WITH FLASH SHOWER ROUGH-IN VALVES

SSC No Price Each Manuf No. Fitting TU075508.002 20A 3011 **Tub & Shower Diverter Trim Only** \$103.77 Chrome

> For More Information On These Products Or On Products Not Listed, Call Salina Supply Company At (785) 823-2221

COLONY SOFT®

TWO HANDLE HANDLE ROMAN TUB FILLER TRIM

- •BRASS CONSTRUCTION •WASHERLESS CERAMIC DISC VALVE CARIDGES •3/4" NPT THREADED INLETS
- •20 GPM @60 PSI WAY CAN BE CUT SHORTER OR EXTENDED WITH COMMON COPPER SWEAT CONNECTORS
- •RECOMMENDED DECK THICKNESS OF 11/4" •METAL LEVER HANDLES •CAST BRASS SLIP-FIT SPOUT

SSC No. 20A 3050 T975.500.002 Chrome Colony Soft Trim Only \$ 382.27



American Standard LAVATORY FAUCETS

HAMPTON® WIDESPREAD LAVATORY FAUCET

- •FLEXIBLE HOSE CONNECTION FOR 6" TO 12" INSTALLATIONS •ALL BRASS POP-UP DRAIN
- •1/2" MALE INLET SHANKS •CAST BRASS SPOUT & VALVE BODIES •2.5 GPM/9.5L/MIN
- **•BRASS CONSTUCTION & WASHERLESS CERAMIC DISC VALVE CARTRIDGES**

SSC No.	Manuf No.			Handles	Price Each
20A 2380	7871.732.002	With Pop-Up	Polished Chrome	Metal Lever	\$380.95



E

RELIANT 3® LAVATORY FAUCETS

- •ALL METAL BODY •POLISHED CHROME •LOW LEAD •WASHERLESS CERAMIC DISC VALVE CARTRIDGE •ADJUSTABLE HOT LIMIT SAFETY STOP •CAST BRASS WATERWAY •3/8" OD FLEXIBLE SUPPLY HOSES •1.5 GPM MAXIMUM FLOW •CHOICE OF FAUCET WITH OR WITHOUT METAL POP-UP

SSC No.	Manuf No.		Centers	Handle	Price Each
20A 0800	7385.000.002	With Pop-Up	4"	Metal Lever	\$ 187.23
20A 0860	7385.004.002	Less Pop-Up	4"	Metal Lever	112.42

PORTSMOUTH® TWO HANDLE CENTERSET LAVATORY FAUCET

- •1/4 TURN CERAMIC DISC VALVE CARTRIDGES •TRADITIONAL BRASS SPOUT •1.2 GPM MAX
- •CAST BRASS WATERWAYS $\cdot^1/2$ " MALE INLET SHANKS WITH BRASS SUPPLY NUTS •LEAD FREE •EXCLUSIVE SPEED CONNECT® METAL DRAIN $1^1/4$ " TAILPIECE •METAL LEVER HANDLES

SSC No.	Manuf No.		Centers	Finish	Price Each	
20A 2927	7415.201.002	With Pop-Up	4"	Chrome	\$ 168.61	2
20A 2930	7415.201.295	With Pop-Up	4"	Satin Nickel	235.89	C



- •CAST BRASS BODY •WASHERLESS CERAMIC DISC VALVE CARTRIDGE •METAL LEVER HANDLE
- •BRAIDED FLEXIBLE SUPPLY HOSES WITH $^3/8$ " COMPRESSION CONNECTORS •1.2 GPM MAX •LEAD FREE •EXCLUSIVE SPEED CONNECT® METAL DRAIN $1^1/4$ " TAILPIECE •ESCUTCHEON PLATE SOLD SEPARATELY

SSC No.	Manuf No.		Centers	Finish	Price Each
20A 2936	7415.101.295	With Pop-Up	Single Hole	Satin Nickel	\$ 257.82
20A 2942	7420.101P.295	Escutcheon P	late Only	Satin Nickel	43.10





American Standard LAVATORY FAUCETS

COLONY SOFT® SINGLE CONTROL LAVATORY FAUCET

- •POLISHED CHROME OR SATIN FINISH •40MM CERAMIC DISC VALVE CARTRIDGE
- •CAST BRASS WATERWAYS •METAL BODY •1/2" MALE INLET SHANKS •2.2 GPM MAX
- •METAL LEVER HANDLES WITH LARGE "COMFORT ZONE"

SSC No.	Manuf No.		Centers	Finish	Price Each
20A 0560	2175.502.002	With Drain	4"	Chrome	123.74
20A 0570	2175.502.295	With Drain	4"	Satin	\$ 246.97



	POLISHED CHRO	TERSET 2-H ME · METAL BODY ·	1/4" TURN MI	BATHROOM FA ETAL LEVER HANDLES • 4 ¹ /2" SPOUT REACH		E
SSC No.	Manuf No.		Centers	Finish	Price Each	
20A 0776	7075.200.002	With Metal Drain	4"	Chrome	\$ 134.64	
	FAUCET WITH F	POP-UP HOLE, P	LUG BUTT	ON & ROD		
004 0744				01	A 0 4 00	

20A 0741 **7075.205.002** Less Drain 4" Chrome \$94.68

For More Information On These Products Or On Products Not Listed, Call *Salina Supply Company* At (785) 823-2221

COLONY PRO® 8" WIDESPREAD LAVATORY FAUCET •METAL CONSTRUCTION •WASHERLESS CERAMIC DISC VALVE CARTRIDGES •FLEXIBLE HOSE CONNECTION FOR 6" TO 12" INSTALLATIONS •1/4 TURN CERAMIC DISC VALVES •METAL LEVER HANDLES •1.2 GPM

 SSC No.
 Manuf No.
 Finish
 Price Each

 20A 0946
 7075.802.002
 With Pop-Up
 Chrome
 \$ 296.40

American Standard SINGLE CONTROL KITCHEN FAUCETS

QUINCE® SINGLE CONTROL PULL-OUT DUAL SPRAY KITCHEN FAUCET

•SWIVEL SPOUT •ADJUSTABLE SPRAY PATTERN WITH TOGGLE BUTTON ACTIVATION

•2.2 GPM MAX •WASHERLESS CERAMIC DISC VALVE CARTRIDGE •BRAIDED FLEXIBLE SUPPLY HOSES

•3/8" COMPRESSION CONNECTIONS •TWO INTEGRAL CHECK VALVES

•METAL HANDLE •WITH OR WITHOUT METAL 101/16" L X 21/2" W ESCUTCHEON PLATE

SSC No.	Manuf No.		Centers	Finish	Price Each
20A 1440	4433.100.002	Less Hose & Spray	Single Hole	Chrome	\$ 243.87
20A 1442	4433.100.075	Less Hose & Spray	Single Hole	Stainless Steel	309.77



RELIANT+® SINGLE CONTROL KITCHEN FAUCET

- •CERAMIC DISC VALVE CARTRIDGE •3/8" OD COPPER TUBE INLETS
- •ULTRA LOW LEAD 91/4" SWIVEL SPOUT •2.0 GPM FLOW RESTRICTOR

	•ALL METAL ESCUTCHEON PLATE •METAL LEVER HANDLE			#7	
SSC No.	Manuf No.		Centers	Finish	Price Each
20A 1100	4205.001.002	With Hose & Spray	8"	Chrome	\$ 289.55
					0.5

COLONY CHOICE® SINGLE CONTROL KITCHEN FAUCET •WASHERLESS CERAMIC DISC VALVE CARTRIDGE • CAST BRASS WATER WAYS •MEMORY POSITION VALVING • LARGE "COMFORT ZONE" • 1/2" MALE INLET SHANKS •BRASS 81/2" LONG SWIVEL SPOUT (360° ROTATION) •METAL LEVER HANDLE •RED/BLUE INDEX BUTTON •2.2GPM MAXIMUM FLOW RATE • LEAD FREE SSC No. Manuf No. Centers Finish Price Each 20A 0990 4175.701.002 With Hose & Spray 8" Chrome \$ 184.20

COLONY PRO® SINGLE CONTROL KITCHEN FAUCET · CERAMIC DISC VALVE CARTRIDGES ·1.5 GPM MAX · METAL LEVER HANDLE · DECK PLATE · MEMORY POSITIONING VALVE · INTEGRATED & ADJUSTABLE STOP · BRASS CONSTRUCTION · METAL LEVER HANDLE · INSTALLATION FLEXIBILITY SSC No. Manuf No. Finish Price Each 20A 0951 7074.000.002 Less Hose & Spray 8" Chrome \$ 117.18

	•SINGLE-HANDLE P •ONE-HOLE INSTAL •MEMORY POSITIO	NTROL PULL-OUT PULL-OUT DUAL SPRAY •1.5 LATION WITH OPTIONAL DE N VALVING •DRIP-FREE CER LIMIT SAFETY STOP •STAIN	GPM MAX •LEAD FREE CKPLATE •INTEGRAL CHE RAMIC DISC VALVES	CK VALVES	T &
SSC No.	Manuf No.		Finish	Price Each	
20A 0981	7074.040.002	With Hose & Spray	Chrome	140.87	



American Standard **KITCHEN FAUCETS • BAR FAUCETS • LAUNDRY FAUCETS**

COLONY SOFT® TWO HANDLE KITCHEN FAUCET

•WASHERLESS CERAMIC DISC VALVE CARTRIDGE •METAL LEVER HANDLES •METAL ESCUTCHEON PLATE •CAST BRASS WATERWAY •1/2" MALE INLET SHANKS

•CAST BRASS 81/4" LONG SWING SPOUT •2.2 GPM MAXIMUM FLOW RATE

SSC No. Manuf No. Centers Finish Price Eac 20A 1330 4275.501.002 With Hose & Spray 8" Chrome \$ 230.87

> For More Information On These Products Or On Products Not Listed, Call Salina Supply Company At (785) 823-2221

COLONY PRO® TWO HANDLE HIGH-ARCH GOOSENECK KITCHEN FAUCET

•DURABLE METAL CONSTRUCTION •1.5 GPM MAX • BRASS 360° SWIVELING SPOUT

·METAL LEVER HANDLES •1/4 TURN WASHERLESS CERAMIC DISC VALVE CARTRIDGES

•1/2" MALE INLET SHANKS •LEAD FREE •SIMPLE THREE HOLE INSTALLATION

SSC No Manuf No. Price Each Centers Finish 20A 1334 7074.550.002 \$ 167.08 Less Hose & Spray 8" Chrome

COLONY SOFT® TWO HANDLE GOOSENECK BAR FAUCET

•SOLID BRASS CONSTRUCTION •CERAMIC DISC VALVE CARTRIDGES

•BRASS GOOSENECK SWING SPOUT •2.2 GPM MAXIMUM •METAL LEVER HANDLES

•1/2" MALE INLET SHANKS WITH BRASS COUPLING NUTS

SSC No. Manuf No. Centers Finish Price Each 20A 0900 2475.500.002 4" Two Handle Faucet Chrome \$ 152.74

COLONY PRO® TWO HANDLE LAUNDRY FAUCET WITH HOSE END •BRASS CONSTRUCTION •BRASS COUPLING NUTS $\cdot^1/2$ " MALE INLET SHANKS $\cdot^1/4$ TURN WASHERLESS CERAMIC DISC VALVE CARTRIDGES

•BRASS 360° SWIVEL SPOUT WITH HOSE END •METAL LEVER HANDLES

SSC No. Manuf No. Finish Centers Price Each 20A 2281 7074.240.002 Two Handle Faucet \$ 994.52 Chrome





ج

American Standard **COMMERCIAL LAVATORY FAUCETS**

MONTERREY®

COMMERCIAL CHROME CENTERSET FAUCETS

- ·LEVER OR WRIST BLADE HANDLES ·POLISHED CHROME ·SOLID BRASS
- CAST BRASS SPOUT •1.5 GPM MINIMUM PRESSURE-COMPENSATING AERATOR
- WASHERLESS CERAMIC DISC VALVE CARTRIDGES

• 1/2" INLE	T SHANKS	WITH BRASS	COUPLING NUTS	•LEAD FREE
-------------	----------	------------	---------------	------------

SSC No.	Manuf No.		Centers	Handles	Price Each
20A 1640	5500.140.002	Less Drain	4"	2" Lever VR	\$ 137.45
20A 1675	5500.170.002	Less Drain	4"	4" Wrist Blade VR	138.57

VANDAL RESISTANT HANDLES WITH BLUE & RED COLOR INDEXES.





COMMERCIAL CHROME WIDESPREAD FAUCETS

- LEVER OR WRIST BLADE HANDLES POLISHED CHROME BRASS VALVE BODY
- CAST BRASS SPOUT 1.5 GPM MINIMUM PRESSURE-COMPENSATING AERATOR
 WASHERLESS CERAMIC DISC VALVE CARTRIDGES 8" RIDGID COPPER CONNECTIONS
- •1/2" INLET SHANKS WITH BRASS COUPLING NUTS •LEAD FREE

	, -				
SSC No.	Manuf No.		Centers	Handles	Price Each
20A 1730	6500.140.002	Less Drain	8"	2" Lever VR	\$ 194.11
20A 1760	6500.170.002	Less Drain	8"	4" Wrist Blade VR	212.06
				VANDAL RESISTANT HAND	LES WITH

For More Information On These Products Or On Products Not Listed,

BLUE & RED COLOR INDEXES.



MONTERREY®

COMMERCIAL CHROME WIDESPREAD 5" GOOSENECK FAUCET WRIST BLADE HANDLES POLISHED CHROME LEAD FREE SOLID BRASS

- •WASHERLESS CERAMIC DISC VALVE CARTRIDGES •1/2" INLET SHANKS WITH BRASS COUPLING NUTS
- •1.5 GPM AERATOR •CAST BRASS VALVE BODY •8" RIDGID COPPER CONNECTIONS
- •RIDGID/SWIVEL CAST BRASS GOOSENECK SPOUT WITH 5" REACH

SSC No.	Manuf No.		Centers	Handles	Price Each
20A 1790	6540.170.002	Less Drain	8"	4" Wrist Blade VR	\$195.79

VANDAL RESISTANT HANDLES WITH BLUE & RED COLOR INDEXES.



COMMERCIAL CHROME 5" GOOSENECK FAUCETS •LEVER OR WRIST BLADE HANDLES •POLISHED CHROME •SOLID BRASS

- •LEAD FREE •RIDGID/SWIVEL CAST BRASS GOOSENECK SPOUT WITH 5" REACH
 •1.5 GPM MIN PRESSURE -COMPENSATING AERATOR 1/2" INLET SHANKS
 •BRASS COUPLING NUTS •WASHERLESS CERAMIC DISC VALVE CARTRIDGES
- SSC No. Centers Price Fach 20A 2210 7500.140.002 Less Drain 4" 2" Lever VR \$ 154.50 20A 2240 7500.170.002 Less Drain 4" 4" Wrist Blade VR

VANDAL RESISTANT HANDLES WITH BLUE & RED COLOR INDEXES.



ج



بح

American Standard

COMMERCIAL LAVATORY FAUCETS

METERING 2 HANDLE CHROME LAVATORY FAUCET

- •BRASS CONSTRUCTION •CAST SPOUT •NO GRID DRAIN •AUTOMATIC SHUT-OFF
 •EASY PUSH HANDLES •HOT/COLD BUTTON INDICATORS ADJUSTABLE FLOW CYCLE
 •WATER CONSERVING 1.0 GPM PRESSURE-COMPENSATING VANDAL-RESISTANT AERATOR
- •REPLACEABLE VALVE CARTRIDGE

SSC No.	Manuf No.		Centers	Price Each
20A 1015	1340.225.002	Vandal-Resistant	4"	\$ 174.66



METERING PILLAR TAP FAUCET

- •BRASS CONSTUCTION •MONOBLOCK WITH 31/2" CAST SPOUT •AUTOMATIC SHUT-OFF
- •SINGLE EASY PUSH HANDLE •ADJUSTABLE FLOW CYCLE •REPLACEABLE VALVE CARTRIDGE

	•22" LONG FLEX SU			
SSC No.	Manuf No.		Price Each	
20A 2021	1340.109.002	Vandal Resistant Pillar TAP Faucet	\$ 155.21	
20A 2000	605P.400.002	4" Deck Plate For Selectronic & Meteri	ing Faucets \$ 35.61	

COMMERCIAL LAVATORY FAUCETS + SENSOR

OPTIMA® + SENSOR COMMERCIAL GRADE FAUCET

- •LOW INTEGRATED BASE BODY •DECK MOUNTED •BAK-CHEK TEE •QUICK CONNECT FITTINGS •INTEGRATED WATER SHUT-OFF •WIRELESS SETTINGS ADJUSTMENT •ON-DEMAND OR METERED ACTIVATION
- •HYGIENIC LINE FLUSH •WATER USAGE & BATTERY STRENGTH REPORTING •SELF-ADAPTING SENSOR
- •BATTERY-POWERED (CAN ADD OPTIONAL TRANSFORMER) •CAST BRASS SPRAY SPOUT •.5 GPM

SSC No.	Manuf No.	Centerset		Price Each
14K 4000	EBF-650-1-5	4"	3315025BT	\$ 550.65

COMMERCIAL GRADE SENSOR ACTIVATED FAUCET •MID INTEGRATED BASE BODY •PEDESTAL SPOUT •DECK MOUNTED •BELOW DECK MANUAL MIXING VALVE •BELOW DECK THERMOSTATIC MIXING VALVE •BAK-CHEK TEE •36" LONG SENSOR CABLE •24" LONG FLEX HOSE •ADJUSTABLE INFRARED SENSOR RANGE •FILTERED SOLENOID VALVE WITH SERVICEABLE STRAINER FILTER •BATTERY-POWERED (INCLUDES 4 AA BATTERES) •0.5 GPM SSC No. Manuf No. Centerset Price Each 14K 4010 SF-2350 3362119 \$434.23



December 1, 2023


American Standard COMMERCIAL FITTINGS

HERITAGE®

SERVICE SINK FAUCET WITH TOP BRACE & 3" SPOUT

- •CAST BRASS BODY •1/4 TURN CERAMIC DISC VALVE CARTRIDGES •WALL MOUNT
- •INTEGRAL SUPPLY STOPS •3" SPOUT WITH BUCKET HOOK & THREADED HOSE END •1/2" FEMALE INLETS WITH ADJUSTABLE CENTERS FROM 73/4" TO 81/4"
- •METAL LEVER HANDLES •HOT & COLD INDICATORS •VANDAL-RESISTANT SCREW

SSC No.	Manuf No.		Handles	Price Each
20A 2510	8350.235.002	Polished Chrome	Metal Lever	\$ 201.46



HERITAGE®

SERVICE SINK FAUCET WITH TOP BRACE & 6" SPOUT

- •CAST BRASS BODY •CERAMIC DISC VALVE CARTRIDGES •3/4" THREAD HOSE END •BUCKET HOOK •OFFSET SHANKS WITH INTERGRAL CHECK VALVES •6" SPOUT WITH VACUUM BREAKER
- •INTEGRAL SUPPLY STOPS •METAL LEVER HANDLES •VANDAL-RESISTANT
- •1/2" NPT FEMALE INLETS WITH ADJUSTABLE CENTERS "6 TO 10"

SSC No.	SSC No. Manuf No.		Handles	Price Each
20A 2580	8354.112.002	Polished Chrome	Metal Lever	\$ 343.09

For More Information On These Products Or On Products Not Listed, Call Salina Supply Company At (785) 823-2221

COMMERCIAL LAVATORY GRID DRAIN WITH OVERFLOW

•BRASS CONSTRUCTION •POLISHED CHROME FINISH •INTEGRAL PERFORATED STRAINER GRID

SSC No.	Manuf No.	Tailpiece	Height	Diameter	Price Each
20A 0890	2411.015.002	11/4"	6 ³ /8" H	2 ³ /16"	\$ 44.88*



•DRAIN FOR WHEELCHAIR LAVATORY •BRASS CONSTRUCTION •POLISHED CHROME FINISH

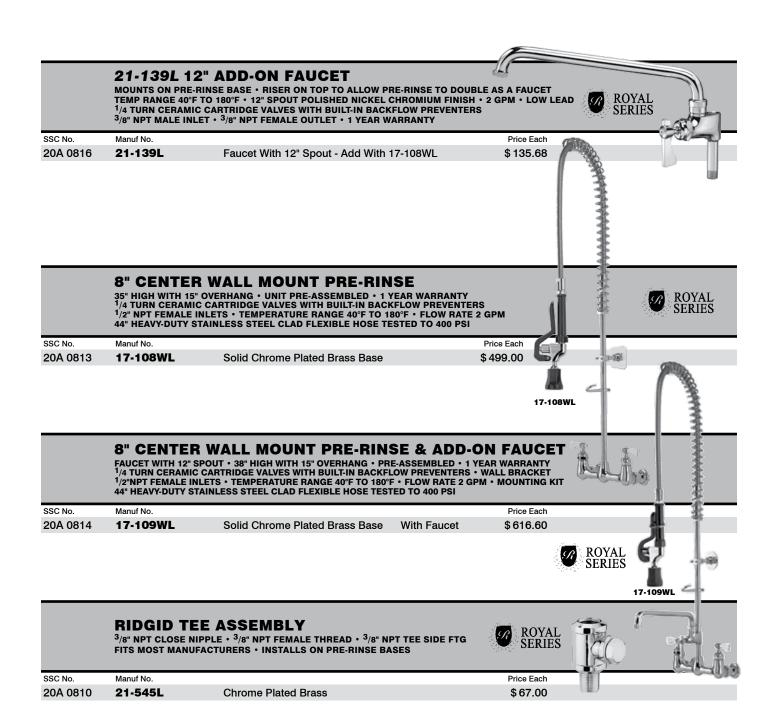
INTEGRAL PERFORATED STRAINER GRID

SSC No.	Manuf No.	Tailpiece	Height	Diameter	Price Each
20A 2340	7723.018.002	1 ¹ /4"	10 ¹ /2" H	4 ³ /4" to 5"	\$ 90.13*











MOEN TUB & SHOWER

CHATEAU™ CHROME POSI-TEMP TUB & SHOWER VALVES

•PRESSURE BALANCING TUB & SHOWER •CHROME •4 PORT CYCLING VALVE LESS VOLUME CONTROL

•ADJUSTABLE TEMPERATURE LIMIT STOP •EASY CLEAN SHOWERHEAD, ARM & FLANGE

SSC No.	Manuf No.			_	Price Each
20B 2300	L2353	Tub & Shower	Diverter Spout	CC 4 Port	\$ 242.36
20B 2200	L2352	Shower Only		CC 4 Port	212.19



	PRESSURE B	BALANCING MAINTAINS	OWER VALVES SELECTED DISCHARGE TEMPER TH 7 ³ /4" • 1 FUNCTION 4 ¹ /16" DIAM			
SSC No.	Manuf No.			Prio	e Each	Alle
20B 3000	T2692	Shower Only	Chrome Plated Trim Only	\$ 20	07.31	
20B 3005	T2692BN	Shower Only	Brushed Nickel Trim Only	37	77.08	le le
20B 3010	T2693	Tub & Shower	Chrome Plated Trim Only	\$ 26	63.79	
20B 3015	T2693BN	Tub & Shower	Brushed Nickel Trim Only	47	79.30	
			Use With		8	
20B 8300	2520	Rough-In Valve	CC	\$ 175.29	000	
		-			To B	R

For More Information On These Products Or On Products Not Listed, Call *Salina Supply Company* At (785) 823-2221

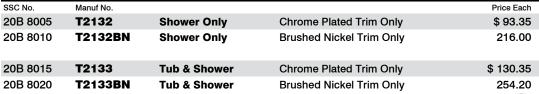
BRANTFORD™ POSI-TEMP TUB & SHOWER VALVES WITH OVAL ESCUTCHEON •PRESSURE BALANCING MAINTAINS SELECTED DISCHARGE TEMP. TO $\pm 3^\circ$ •SINGLE LEVER HANDLE •METAL CONSTRUCTION •SPOUT LENGTH $6^1/2^\circ$ •1 Function $3^1/2^\circ$ DIA. SHOWER HEAD •2.5 GPM FLOW RATE •WITH OVAL ESCUTCHEON FOR REPLACING A TWO HANDLE 8" CENTER BATH & SHOWER Price Each SSC No. Manuf No. 20B 2017 **T2157EP Tub & Shower Chrome Plated Trim Only** \$ 167.01 20B 2019 **T2157EBN** 307.07 **Tub & Shower Brushed Nickel Trim Only** Use With 20B 8300 2520 **Rough-In Valve** CC \$ 175.29



MOEN TUB & SHOWER

EVA™ POSI-TEMP® TUB & SHOWER VALVES

•PRESSURE BALANCING MAINTAINS SELECTED DISCHARGE TEMPERATURE TO $\pm 3^{\circ}$ •SINGLE LEVER HANDLE •CHROME OR BRUSHED NICKEL FINISH•METAL CONSTRUCTION •ADJUSTABLE TEMPERATURE LIMIT STOP



Use With 20B 8300 **2520 Rough-In Valve** CC \$175.29



	•TRIM PACK D		FRIM KITS PREAD • KIT COMPLETE WITH 2 LEVE ALVE SOLD SEPARATELY BELOW	ER HANDLES	Å			<u>5</u>
SSC No.	Manuf No.				Price Each	0	7/10/5	
20B 9010	T943	Faucet Trim Kit	Chrome Plated Trim Only		\$ 334.90		Carry I	41
20B 9020	T943BN	Faucet Trim Kit	Brushed Nickel Trim Only		501.05	4		
			Use With		1		1	
20B 8000	4992	Adjustable Rough	ı-In Valve 1/2" CC Swt	\$ 216.00	#	111		
					*	# 1	*	

For More Information On These Products Or On Products Not Listed, Call *Salina Supply Company* At (785) 823-2221

	ZINC CH DIVERT 1/2" IPS		B SPOUT	
SSC No.	Manuf No.	Length	Price Each	
20B 0400	3800	5 ¹ /2"	\$ 79.70	

		RED CHR FER TU	OME B SPOUT	
SSC No.	Manuf No.	Length	Price Each	
20B 1000	3911	5 ¹ /2"	\$ 68.50	

			ROME B SPOUT	
SSC No.	Manuf No.	Length	Price Each	
20B 1200	3931	51/2"	\$ 76.30	



H-6B

Salina Supply Company

December 1, 2023

MO **TUB & SHOWER HANDSHOWERS**

ENGAGE MAGNETIX™ ECO-PERFORMANCE HANDSHOWER SHOWERHEAD

•MAGNETIX™ TECHNOLOGY FEATURES AN INNOVATIVE MAGNETIC DOCKING SYSTEM
•59" DOUBLE INTERLOCK SPIRAL METAL HOSE •ASSEMBLED WITH 2 CHECK VALVES TO PREVENT BACKFLOW
•ADJUSTABLE BRACKET •WALL BRACKET ROTATES TO ADJUST ANGLE OF HANDSHOWER

SSC No. Manuf No. Finish Price Each 26100EP 20B 0203 Six-Function 3¹/2" Diameter Spray Head \$ 78.39 Chrome **26100EPSRN** 20B 0206 Six-Function 3¹/2" Diameter Spray Head Spot Resist Brushed Nickel 95.84

ADLER GLACIER 8-FUNCTION MASSAGING HANDSHOWER

•INCLUDES HANDSHOWER, HOSE & BRACKET • DESIGNED TO DELIVER 2.5 GPM MAXIMUM AT 80 PSI

•60" DOUBLE INTERLOCK SPIRAL HOSE •1/2" IPS CONNECTION •ROTATE OUTER RING TO SELECT

SSC No.	Manuf No.		Finish	Price Each
20B 0210	23040W	4" Diameter Spray Head	White	\$ 82.28

For More Information On These Products Or On Products Not Listed, Call Salina Supply Company At (785) 823-2221

H-6C

MOEN SHOWERHEADS

MOEN™ ECO-PERFORMANCE RAINFALL SHOWERHEAD

•8"DIAMETER •ALL BRASS SWIVEL BALL ASSEMBLY •SINGLE FUNCTION •SHOWERHEAD LIMITED TO 2.0 GPM

 SSC No.
 Manuf No.
 Finish
 Price Each

 20B 0209
 6345
 Single Function
 8" Diameter
 Chrome
 \$ 110.47

 20B 0212
 6345BN
 Single Function
 8" Diameter
 Spot Resist Brushed Nickel
 124.46



•21/2" DIAMETER SPRAY HEAD •SINGLE FUNCTION •SHOWERHEAD LIMITED TO 2.5 GPM



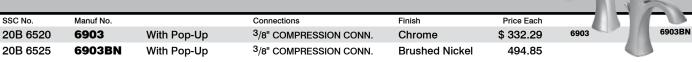
For More Information On These Products Or On Products Not Listed, Call *Salina Supply Company* At (785) 823-2221

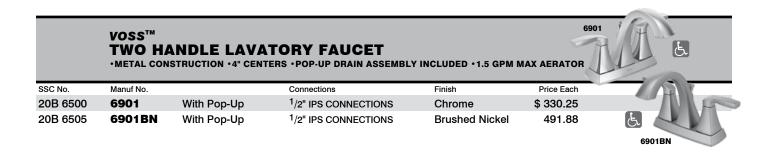


MOEN LAVATORY FAUCETS

VOSS™ SINGLE HANDLE LAVATORY FAUCET

•METAL CONSTRUCTION •1 OR 3 HOLE APPLICATION •DECK PLATE INCLUDED •1.5 GPM MAX AERATOR





For More Information On These Products Or On Products Not Listed, Call *Salina Supply Company* At (785) 823-2221

BRANTFORD™ SINGLE HANDLE LAVATORY FAUCET

•METAL CONSTRUCTION •1 OR 3 HOLE APPLICATION •DECK PLATE INCLUDED •1.5 GPM MAX AERATOR





BRANTFORD™ TWO HANDLE LAVATORY FAUCET

•METAL CONSTRUCTION •4" CENTERS •POP-UP DRAIN ASSEMBLY INCLUDED •1.5 GPM MAX AERATOR

SSC No.	Manuf No.		Connections	Finish	Price Each
20B 6310	6610	With Pop-Up	1/2" IPS CONNECTIONS	Chrome	\$ 216.86
20B 6315	6610BN	With Pop-Up	1/2" IPS CONNECTIONS	Brushed Nickel	294.59

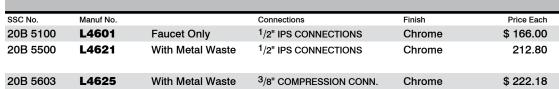




MOEN LAVATORY FAUCETS

CHATEAU™ LEVER HANDLE CHROME LAVATORY FAUCET

•SINGLE PIVOT ACTION HANDLE •4" CENTERS •WATER SAVING AERATOR •TEMPERATURE MEMORY





		ANDLE LAVAT	ORY FAUCET ERS •2.2 GPM MAX AERATOR	·LEVER HANDLES	6410	6
SSC No.	Manuf No.		Connections	Finish	Price Each	
20B 6210	6410	Faucet Only	1/2" IPS CONNECTIONS	Chrome	\$ 207.70	
20B 6220	6410BN	With Metal Waste	¹ /2" IPS CONNECTIONS	Brushed Nickel	282.15	

LIQUID DISPENSER WITH BOTTLE

•TOP LIFTS OFF FOR EASY REFILL •TOP LIFTS OFF FOR EASY REFILL •18 OUNCE REFILLABLE BOTTLE

•3.13" SPOUT HEIGHT •2³/4" SPOUT REACH •2.25" MAX DECK THICKNESS •1¹/8" HOLE DIAMETER

SSC No.	Manuf No.			Wgt.	Price Each
20B 0700	3942	Chrome Dispenser With Bottle		0.08 Lbs	\$ 60.20
20B 0800	3942SRS	Stainless Steel Dispenser With Bottle	Spot Resistant	1.40 Lbs	81.10



6410BN

For More Information On These Products Or On Products Not Listed, Call Salina Supply Company At (785) 823-2221

December 1, 2023

MOEN KITCHEN & BAR SINK FAUCETS

BRANTFORD™

HIGH ARC SINGLE HANDLE PULLDOWN KITCHEN FAUCET

- •1 OR 3 HOLE •68" HOSE •15.5" SPOUT HIEGHT •1.5 GPM WATER USAGE
- •REFLEX™ SYSTEM SMOOTH OPERATION •QUICK CONNECT SYSTEM®
- •3 SPRAYS: AERATED STREAM; PAUSE FUNCTION; POWERFUL CLEANING RINSE

SSC No.	Manuf No.		Connections	Finish	Price Each
20B 7700	7185C	Faucet Only	3/8" COMPR CONN	Chrome	\$ 485.72
20B 7710	7185SRS	Faucet Only	³ /8" COMPR CONN	Stainless Steel	607.14



B

7594C

7594SRS

ARBOR™

HIGH ARC SINGLE HANDLE PULLDOWN KITCHEN FAUCET

- •1 OR 3 HOLE •68" HOSE •15.5" SPOUT HEIGHT •1.5 GPM WATER USAGE
- •REFLEX™ SYSTEM SMOOTH OPERATION •QUICK CONNECT SYSTEM®
- •3 SPRAYS: AERATED STREAM; PAUSE FUNCTION; POWERFUL CLEANING RINSE

SSC No.	Manuf No.		Connections	Finish	Price Each
20B 7225	7594C	Faucet Only	3/8" COMPR CONN	Chrome	\$ 497.51
20B 7226	7594SRS	Faucet Only	3/8" COMPR CONN	Stainless Steel	554.95



CHROME SINGLE LEVER KITCHEN FAUCET

- •8" CENTERS •3 HOLE APPLICATION •DURABLE COPPER & BRASS COMPONENTS
- •LOW PROFILE AERATOR •9" SPOUT •COLOR TEMPERATURE INDICATORS
- •WASHERLESS CARTRIDGE •SINGLE-BOLT INSTALLATION

SSC No.	Manuf No.		Connections		Price Each
20B 6900	7425	Faucet Only	1/2" IPS CONN	4" SUPPLIES	\$ 186.76
20B 7200	7430	Faucet & Spray	1/2" IPS CONN	4" SUPPLIES	235.00

CHATEAU™ CHROME SINGLE MOUNT SINK FAUCET

- •LEVER HANDLE •DURABLE COPPER & BRASS COMPONENTS •9" SPOUT REACH
- •LOW PROFILE AERATOR •COLOR TEMPERATURE INDICATORS
- •WASHERLESS MOEN 1225 CARTRIDGE •1 BOLT INSTALLATION

SSC No.	Manuf No.		Connections		Price Each
20B 6800	7423	Faucet Only	1/2" IPS CONN	8 ¹ /2" SUPPLIES	\$ 170.55



MOEN KITCHEN & BAR SINK FAUCETS

CAMERIST™ PULLOUT KITCHEN FAUCET

- •METAL CONSTRUCTION •1 OR 3 HOLE •59" HOSE •10³/4" SPOUT HEIGHT
- •SWING SPOUT WITH 9" REACH •HYDROLOCK QUICK CONNECT INSTALLATION
- **•PAUSE BUTTON TEMPORARILY STOPS FLOW OF WATER**

SSC No.	Manuf No.		Connections	Finish	Price Each
20B 7210	7545C	Faucet Only	1/2" IPS CONN	Chrome	\$ 422.15
20B 7220	7545SRS	Faucet Only	1/2" IPS CONN	Stainless Steel	591.34




7545SRS

CAMERIST™ SINGLE LEVER KITCHEN FAUCET *LE*SS S*PRA*Y

- •METAL CONSTRUCTION •FITS ANY 1 OR 3 HOLE SINK •LOW-ARC SPOUT
- •1 PIECE WASHERLESS CARTRIDGE •FAUCET LESS SPRAY •2.2 GPM AERATOR
- •SMOOTH, PRECISE SOLID LEVER HANDLE CONTROL

SSC No.	Manuf No.		Connections	Finish	Price Each
20B 7230	7825C	Faucet Only	1/2" IPS CONN	Chrome	\$ 217.10
20B 7260	7825SRS	Faucet Only	1/2" IPS CONN	Stainless Steel	271.40



7825SRS

7825C

CAMERIST™

SINGLE LEVER KITCHEN FAUCET WITH SPRAY

- •METAL CONSTRUCTION •FITS ANY 2 OR 4 HOLE SINK •LOW-ARC SPOUT
 •1 PIECE WASHERLESS CARTRIDGE •FORCEFUL SIDE SPRAY
 •SMOOTH, PRECISE SOLID LEVER HANDLE CONTROL

SSC No.	Manuf No.		Connections	Finish	Price Each
20B 7270	7840C	Faucet & Spray	1/2" IPS CONN	Chrome	\$ 258.85
20B 7280	7840SRS	Faucet & Spray	1/2" IPS CONN	Stainless Steel	337.15

SWING & SPRAY CHROME SWIVEL AERATOR

- •360 DEGREE SWIVEL •2.2 GPM ENERGY SAVING DESIGN
 •INCLUDES ADAPTER TO FIT KITCHEN OR BATHROOM FAUCETS

SSC No.	Manuf No.				Price Each	
20B 1600	20200	Swivel Aerator	2.75 GPM	Carded	\$ 61.47	70



December 1, 2023



Freendo Faucets KITCHEN FAUCETS

NOBLE SINGLE HANDLE KITCHEN FAUCET

8" CENTER-SET • 3 HOLE INSTALLATION • 360° SWING BRASS TUBE SPOUT • 1.8 GPM ZINC HANDLE • COPPER WATERWAY • PREMIUM TYPE H CERAMIC CARTRIDGE REMOVABLE STAINLESS STEEL DECK PLATE FOR SINGLE HOLE INSTALLATION 1/2"-14 NPSM CONNECTION • 100% PRESSURE SYSTEM TESTED



SSC No.	Manuf No.		Finish	Price Each
20M 0190	191-6572	Faucet Less Spray	Chrome	\$ 76.96
20M 0220	191-6573	Faucet Less Spray	Brushed Nickel	90.78

NOBLE SINGLE HANDLE KITCHEN FAUCET WITH SIDE SPRAY

6" TO 8" CENTER-SET • 4 HOLE INSTALLATION • 360° SWING BRASS TUBE SPOUT • 1.8 GPM • ZINC HANDLE COPPER WATERWAY • PREMIUM TYPE H CERAMIC CARTRIDGE • 100% PRESSURE SYSTEM TESTED REMOVABLE STAINLESS STEEL DECK PLATE FOR 2 HOLE INSTALLATION • 1/2"-14 NPSM CONNECTION FAUCET WITH MATCHING PLASTIC SIDE SPRAYER WITH 49" QUICK CONNECT HOSE

SSC No.	Manuf No.		Finish	Price Each
20M 0250	191-6574	Faucet With Spray	Chrome	\$ 94.68
20M 0280	191-6575	Faucet With Spray	Brushed Nickel	105.91

For More Information On These Products Or On Products Not Listed, Call *Salina Supply Company* At (785) 823-2221

GRAND SINGLE HANDLE PULL-DOWN KITCHEN FAUCET

STAINLESS STEEL DECK PLATE FOR 1 HOLE OR 3 HOLE INSTALLATION • ZINC HANDLE • 1.8 GPM HIGH ARC 360° SWING STAINLESS STEEL TUBE SPOUT • 2 FUNCTION MATCHING PLASTIC PULL-DOWN SPRAYER COPPER WATERWAY WITH A 1/2"-14 NPSM CONNECTION • 60" QUICK CONNECT FLEXIBLE NYLON HOSE SCREW ON WEIGHT • PREMIUM TYPE G CERAMIC CARTRIDGE • 100% PRESSURE SYSTEM TESTED

SSC No.	Manuf No.		Centerset	Finish	Price Each
20M 0315	191-6600	Pull-Down Faucet	6" to 8"	Chrome	\$ 169.08
20M 0345	191-6601	Pull-Down Faucet	6" to 8"	Brushed Nickel	211.25
20M 0375	191-6639	Pull-Down Faucet	6" to 8"	Oil Rubbed Bronze	234.41



(t





COMPASS

MAINTENATIONAL

MITTENATIONAL

MITTENATION

NOBLE SINGLE HANDLE LAVATORY FAUCET

4" CENTER-SET • 3 HOLE INSTALL • BRASS POP-UP DRAIN • 2 PIECE ZINC BODY • ZINC HANDLE COPPER WATERWAY CONSTRUCTION • 1/2"-14 NPSM CONNECTION • FLOW RATE 1.5 GPM PREMIUM GRADE TYPE G CERAMIC CARTRIDGE • 100% PRESSURE SYSTEM TESTED

SSC No.	Manuf No.		Finish	Price Each
20M 0010	201-7693	Faucet With Pop-Up	Chrome	\$ 76.77
20M 0040	201-7694	Faucet With Pop-Up	Brushed Nickel	95.19
20M 0070	192-5880	Faucet With Pop-Up	Oil Rubbed Bronze	94.75



(**&**

NOBLE TWO HANDLE LAVATORY FAUCET

4" CENTER-SET • 3 HOLE INSTALL • BRASS POP-UP DRAIN • 2 PIECE ZINC BODY • ZINC HANDLE COPPER WATERWAY CONSTRUCTION • 1/2"-14 NPSM CONNECTION • FLOW RATE 1.5 GPM 1/4 TURN PREMIUM GRADE TYPE I CERAMIC CARTRIDGE • 100% PRESSURE SYSTEM TESTED

SSC No.	Manuf No.		Finish	Price Each	
20M 0100	201-7695	Faucet With Pop-Up	Chrome	\$ 79.81	
20M 0130	201-7696	Faucet With Pop-Up	Brushed Nickel	95.08	
20M 0160	192-5881	Faucet With Pop-Up	Oil Rubbed Bronze	99.15	

CONTRACTOR PACK TRIM 1 TUB & SHOWER TRIM KIT

PRESSURE BALANCED CARTRIDGE • BACK TO BACK INSTALLATION CAPABILITY • ZINC HANDLE $6^1/2"$ METAL ROUND PLATE • $5^1/2"$ METAL DIVERTER TUB SPOUT WITH EASY SNAP IN DESIGN METAL SHOWER ARM WITH FLANGE • 1.5 GPM @ 80 PSI 3 FUNCTION SHOWER HEAD 2.5 GPM @ 80 PSI SPOUT • USE WITH 212-5910 ROUGH-IN VALVE

SSC No.	Manuf No.		Finish	Price Each
20M 0400	212-5901	Tub & Shower Trim Kit	Chrome	\$ 83.40
20M 0430	212-5902	Tub & Shower Trim Kit	Brushed Nickel	104.26
20M 0460	212-5903	Tub & Shower Trim Kit	Oil Rubbed Bronze	114.68
2014 0500	212 5010	Contractor Sweet & Mala	NDT Bough In Volvo Book	¢ 56 46

20M 0580 **212-5910** Contractor Sweat & Male NPT Rough In Valve Pack \$ 56.46



CONTRACTOR PACK TRIM 2 SHOWER ONLY TRIM KIT

PRESSURE BALANCED CARTRIDGE • BACK TO BACK INSTALLATION CAPABILITY ZINC HANDLE • 61/2" METAL ROUND PLATE • METAL SHOWER ARM WITH FLANGE 1.5 GPM @ 80 PSI 3 FUNCTION SHOWER HEAD • USE WITH 212-5910 ROUGH-IN VALVE

SSC No.	Manuf No.		Finish	Price Each
20M 0490	212-5904	Shower Only Trim Kit	Chrome	\$ 70.89
20M 0520	212-5905	Shower Only Trim Kit	Brushed Nickel	88.62
20M 0550	212-5906	Shower Only Trim Kit	Oil Rubbed Bronze	97.48

20M 0580 212-5910 Contractor Sweat & Male NPT Rough In Valve Pack









December 1, 2023

KITCHEN & BAR FITTINGS

Central Brass

CHICAGO ~

SPRING-FLO DUAL THREAD LEAD FREE AERATOR

SSC No. Manuf No. Wgt. Price Each 20H 0155 SFADTD-LF 15/16" MPT X 55/64" FPT 2.2 GPM 0.2 Lbs \$ 7.77



REPLACEMENT REINFORCED HOSE & SPRAY HEAD

PLASTIC HOSE WITH NYLON BRADE • BLACK SPRAY WITH CHROME ACCENTS

 SSC No.
 Manuf No.
 Price Each

 20H 0170
 H48 48" Long Replacement Hose & Brass Coupling
 \$ 9.84

 20H 0180
 SSH Replacement Spray Head
 6.34



SINGLE KITCHEN SINK FAUCET WITH FIXED FLANGE

CHROME PLATED BODY & TEE HANDLE • REPLACEABLE WASHERS • FEMALE THREAD


SSC No. Manuf. No. Inlet Flange Wgt. Price Each 20E 1410 SBC12 1/2" FIP Fixed 3/4" Hose Outlet 1.2 Lbs \$ 106.47



CHROME PLATED SELF CLOSING VALVE

HEAVY BRASS CONSTRUCTION • REPLACEABLE SEAT • 4 ARM CROSS HANDLE

SSC No. Manuf. No. Wgt. Price Each 20H 0040 331-1/2 1/2" NPS Female 1.4 Lbs \$103.37



SINGLE HANDLE BAR FAUCET

CAST BRASS • REPLACEABLE SEAT • RIGID $4^5/16^\circ$ GOOSENECK SPOUT CANOPY HANDLE • ONE HOLE INSTALLATION • 1.5 GPM AERATOR

SSC No. Manuf. No. Wgt. Price Each 20H 0295 **281-AC**/1577 ¹/2-14 NPS Male Shank x 1⁷/8" Long 2.1 Lbs \$84.48



COLD WATER SINGLE HANDLE BAR FAUCET

CAST BRASS • RIGID 4¹¹/16" GOOSENECK SPOUT • ONE HOLE INSTALLATION CANOPY HANDLE • PLAIN OUTLET & REPLACEABLE SEAT • ¹/₂" NPS MALE SHANK

SSC No. Manuf. No. Wgt. Price Each 20H 0080 **286-AC** 1/2-14 NPS Male Shank x 1⁷/8" Long 1.7 Lbs \$74.31

Central Brass

BATHROOM FITTINGS

HEAVY PATTERN BASIN FAUCET WITH AERATOR

CHROME PLATED • BRASS BODY CONSTRUCTION • LEAD FREE • 2.0 GPM AERATOR 4 ARM CROSS HANDLES WITH HOT & COLD BUTTONS

 SSC No.
 Manuf No.
 Wgt.
 Price Each

 20E 0360
 0239-P
 4 Arm Cross Handle
 1.5 Lbs
 \$ 74.43



US

TWO HANDLE POLISHED CHROME LEG TUB FAUCET

CANOPY HANDLES • 3/4-14 NPS MALE INLETS • REPLACEABLE SEAT 2-HOLE 33/8" INSTALLATION • ADA COMPLIANT

Central Brass

SSC No. Manuf No. Price Each
20D 0710 CB0206 3/4" Threaded Inlets 33/8" Centers \$59.01

UTILITY SHOWER WITH 24" GALVANIZED RISER

CHROME PLATED BRASS $^{1}/_{2}$ " UNION FOR THREADED OR SWEAT • WITH VALVE (3 $^{1}/_{2}$ " CENTERS) INCLUDES SOAP DISH & SHOWERHEAD • VALVE IS REVERSIBLE FOR TOP INLET CONNECTIONS

 SSC No.
 Manuf No.
 Price Each

 20D 0610
 US
 Chrome Plated Shower Head & Soap Dish
 \$ 136.77

BRASS WATER SAVER SHOWER HEAD WITH VOLUME CONTROL

CHROME PLATED • ADJUSTABLE SPRAY • 1.80 GPM @ 80 PSI

 Ssc No.
 Manuf No.
 Size
 Connection
 Wgt.
 Price Each

 20H 3000
 WSSHVC1
 1"
 1/2" FIP
 0.5 Lbs
 \$ 23.67
 WSSHVC1



SSC No. Manuf No. Centers Wgt. Price Each 20E 2210 126-013 3¹/2" Acrylic Handles 2.0 Lbs \$51.32



CHROME PLATED TWO HANDLE CHROME TUB SET

CAST BRASS BODY • CANOPY HANDLES • 6" CENTERS • REPLACEABLE SEATS BUILT-IN TRANSFER VALVE, BRASS PLUG INCLUDED

 SSC No.
 Manuf. No.
 Wgt.
 Price Each

 20H 0085
 6086-Z
 1/2" IPS & Slip-On Tub Spout Combo
 4.6 lbs
 \$ 103.96



23



December 1, 2023


TUB SPOUTS • SHOWER SPOUTS

GENE RICH SPECIALTIES

DIVERTER SPOUT FOR PERSONAL HAND HELD SHOWER

CHROME PLATED ZAMAK • TOP HOOKUP WITH BASE CONNECTION

SSC No. Manuf. No. Price Each
20H 0070 **TSTA** 3/4" X 1/2" FIP 53/8" Long \$ 21.94



PLAIN TUB SPOUT

CHROME PLATED BRASS • 53/16" LONG • 1/2" IPS CONNECTION AT WALL END

SSC No. Manuf. No. Price Each 20H 0190 **641-IMP** 1/2" IPS 53/16" Long \$12.82

-

GENE RICH SPECIALTIES

DIVERTER TUB SPOUT

CHROME PLATED BRASS • 53/16" LONG • 3/4" IPS CONNECTION AT WALL END

SSC No. Manuf. No. Price Each 20H 0205 **643A-IMP** 3/4" IPS 53/16" Long \$ 37.08

I

GENE RICH SPECIALTIES

DIVERTER SPOUT FOR PERSONAL HAND HELD SHOWER

³/_{4"} FIP THREAD CONNECTION WITH ¹/_{2"} FIP THREAD BUSHING AT WALL END OF SPOUT

SSC No. Manuf. No. Price Each
20H 0525 TSBSA 1/2" MIP Straight Thread Button Adapter \$33.28



For More Information On These Products Or On Products Not Listed, Call *Salina Supply Company* At (785) 823-2221

ADD-A-SHOWER DIVERTER SPOUT & RISER

CHROME PLATED PLASTIC SHOWER HEAD • 2.5 GPM @ 80 PSI 61" RISER WITH WALL SUPPORT

OT RISER WITH WALL SOFFOR

 SSC No.
 Manuf. No.
 Price Each

 20H 0130
 AASDSR
 3/8" IPS
 61" Riser
 \$ 193.14



24

H-13

BATH WASTES

PVC TOE TOUCH DRAIN BATH WASTE KITS

BOLT HOLES ON TOP ELBOWS ARE PRE-THREADED • $^3/8$ " THREAD SIZE FOR TESTING ONE HOLE FACE PLATES • STANDARD HALF KIT - NO PIPE, TEE OR ELBOW INCLUDED

SSC No. Manuf. No. Price Each

20L 4794 PTTWHK1 Schedule 40 PVC Chrome Plated \$31.98

B07-050

db dearbo

PTTWHK1

PVC LIFT & TURN DRAIN BATH WASTE KIT

BOLT HOLES ON TOP ELBOWS ARE PRE-THREADED • 3/8" THREAD SIZE FOR TESTING ONE HOLE FACE PLATES • STANDARD HALF KIT - NO PIPE, TEE OR ELBOW INCLUDED

SSC No. Manuf. No. Price Each

20L 4900 **B07-050/P9225** Schedule 40 PVC Chrome Plated \$51.01

BRASS TUBULAR TRIP LEVER BATH WASTE

FULL KIT • TRIP LEVER STOPPER WITH CHROME FINISH • FITS MOST 14" TO 16" DEPTH TUBS

SSC No. Manuf No. Size Price Each
20D 2110 **226-3/141006** 1¹/2" 17 Gauge \$ 113.64

For More Information On These Products Or On Products Not Listed,
Call *Salina Supply Company* At (785) 823-2221

201 2860

795-1

CHROME PLATED TUBULAR BRASS

	SOLDER E			8
SSC No.	Manuf. No.	Size	Price Each	Ш
201 2240	140616/788A	11/2" x 8"	\$ 12.37	ш
20l 2310	789A /H176-12	1 ¹ /2" x 12"	16.53	Ш

SLIP JOIN EXTENSIO CHROME PLATED E	N TUBE	UGE • ZINC NUT
SSC No. Manuf. No.	Size	Price Each
20l 2410 BETOE114-6	11/4" x 6"	\$ 12.98
20l 2430 BETOE114-8	11/4" x 8"	11.25
20l 2490 BETOE114-12	11/4" x 12"	21.52
20l 2550 BETOE6	11/2" x 6"	\$ 15.14
20l 2610 BETOE8	11/2" x 8"	17.14
20l 2680 BETOE12	11/2" x 12"	22.74

	DOUBLE S EXTENSIO CHROME PLATED	N TUBE	-	
SSC No.	Manuf. No.	Size	Price Each	Ш
201 2510	791B /R176ND	11/4" x 12"	\$ 57.93	MILI
201 2710	BETDE16	1 ¹ /2" x 16"	35.63	
201 2740	140709/793C	1 ¹ /4" x 2"	\$ 14.99	PIII
201 2770	140601/793D	1 ¹ /2" x 2 "	12.38	- No.

For More Information On These Products Or On Products Not Listed, Call Salina Supply Co. At (785) 823-2221

		D ER TAILPIE(ED BRASS • 22 GAU	
SSC No.	Manuf. No.	Size	Price Each
201 2970	BSFT4	11/2" x 4"	\$ 6.97
201 3010	BSFT6	11/2" x 6"	8.13
201 3040	BSFT8	11/2" x 8"	10.03
20 3110	BSFT12	1 ¹ /2" x 12"	15.30
	STRAINE	D REDUCINER TAILPIE(ED BRASS • 22 GAU	CE
SSC No	Manuf No	Size	Price Fach

11/2" x 11/4" x 6" \$ 25.95

DOUBLE FLANGED STRAINER TAILPIECE **CHROME PLATED BRASS • 22 GAUGE** SSC No. Manuf. No. Price Each 201 3125 **BDFST16** 11/2" x 16" \$ 24.21 TAILPIECE WITH ONE **END THREADED CHROME PLATED BRASS • 20 GAUGE** SSC No. Manuf. No. Size Price Each 201 3130 140701/803A 11/2" x 8" \$ 12.24

	TAILPIECE ENDS THR CHROME PLATED E	EADED		
SSC No.	Manuf. No.	Size	Price Each	
201 3610	BDTST114-6	11/4" x 6"	\$ 12.45	188
201 3650	BDTST114-8	1 ¹ /4" x 8"	14.50	100
201 3750	BDTST114-12	11/4" x 12"	17.13	188
				180
201 3810	140688 /824	13/8" x 12"	\$ 11.79	188
201 3880	BDTST12	11/2" x 12"	\$ 22.59	

		SHER BRANCH	1 TAILPIECE		
SSC No.	Manuf. No.	Size		Price Each	
201 3470	BDBT6	11/2" x 6"	With 1/2" Branch	\$ 31.49	



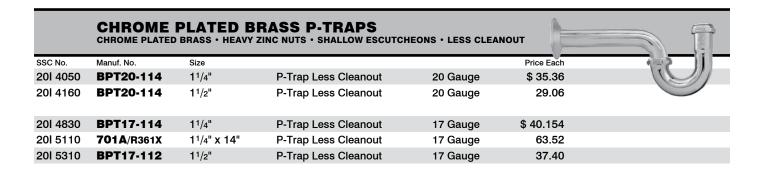
201 4006

CHROME PLATED TUBULAR BRASS

BPT17-112CC 11/2"

CAST BRASS P-TRAP WITH CLEAN-OUT CHROME PLATED BRASS • BRASS NUTS WITH POLY WASHERS • 17 GAUGE SEMI-CAST P-TRAP 17 GAUGE TUBULAR WALL BEND • 1/2" FIP CLEANOUT WITH PLUG SSC No. Manuf. No. Size Price Each 20I 4001 BPT17-114CC 11/4" 1/2" Fip Cleanout With Plug 17 Gauge \$ 44.51

1/2" Fip Cleanout With Plug



17 Gauge

47.57

			D BRASS P-TRAP WITH CLEARASS NUTS WITH POLY WASHERS • SHALLOW ESC		
SSC No.	Manuf. No.	Size		Price Eac	ch 💮
201 5510	BPT17-114C	1 ¹ /4"	P-Trap With Cleanout 17 Ga	auge \$ 37.5	51
201 5710	BPT17-112C	11/2"	P-Trap With Cleanout 17 Ga	auge 50.5	53

			BRASS S-TRAP NUTS · SHALLOW ESCUTCHEON ·	LESS CLEANOUT	
SSC No.	Manuf. No.	Size			Price Each
201 4210	BST-114	11/4"	S-Trap Less Cleanout	20 Gauge	\$ 41.22
201 4310	BST-112	1 ¹ /2"	S-Trap Less Cleanout	20 Gauge	46.82

			BRASS S-TRAP WITH		ITCHEON	
SSC No.	Manuf. No.	Size			Price Each	
201 5810	BST17-114	1 ¹ /4"	S-Trap Less Cleanout	17 Gauge	\$ 46.96	- 11
201 5910	140215/722	11/2"	S-Trap Less Cleanout	17 Gauge	45.33	

			ID LESS CLEANOUT			
SSC No.	Manuf. No.	Size			Price Each	
201 6710	BJB114	1 1/4"	J-Bend Less Cleanout	22 Gauge	\$ 24.30	
201 6760	BJB112	1 ¹ /2"	J-Bend Less Cleanout	22 Gauge	29.39	



December 1, 2023

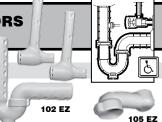
CHROME PLATED TUBULAR BRASS

TRUBRO LAV-GUARD 2 SOFT ADA UNDER SINK INSULATORS

 $\bullet \text{FAST FIT } \bullet \text{WHITE } \bullet \text{HOT \& COLD WATER } \bullet \text{FITS } 1^1/4^\text{"} \& 1^1/2^\text{"} \text{ BRASS OR PLASTIC TRAPS } \bullet \text{UV RESISTANT }$

SSC No. Manuf. No. Price Each
20J 9500 102 EZ 82193 One P-Trap Cover, Two Angle Valve & Supply Covers \$70.26

20J 9600 105 EZ 82195 One 5" Offset Tailpiece Wheelchair Strainer Assembly 18.88



END OUTLET SINK WASTE CONNECTION

SLIP JOINT CONNECTION • CHROME PLATED BRASS • ZINC NUTS • 4" TAILPIECE • LESS BAFFLE

 SSC No.
 Manuf. No.
 Size
 Connection
 Price Each

 20I 8970
 BEOCW16
 1¹/2" x 16"
 Slip Joint Connection
 22 Gauge
 \$ 60.36

END OUTLET SINK WASTE CONNECTION

DIRECT CONNECTION • CHROME PLATED BRASS • ZINC NUTS • 4" TAILPIECE • LESS BAFFLE

 SSC No.
 Manuf. No.
 Size
 Connection
 Price Each

 20I 9030
 BEOCWD16
 1¹/2" x 16"
 Direct Connection
 22 Gauge
 \$ 60.35

END OUTLET SINK WASTE CONNECTION WITH BAFFLE

SLIP JOINT CONNECTION • CHROME PLATED BRASS • 3 NUTS & WASHERS • CENTER TO CENTER

SSC No. Manuf. No. Size Connection Price Each 20I 9120 **144957**/2178A 11/2" x 16" Slip Joint Connection Budget \$95.34

CENTER OUTLET SINK WASTE CONNECTIONS

SLIP JOINT CONNECTION • CHROME PLATED BRASS • INCLUDES NUTS & WASHERS.

 SSC No.
 Manuf. No.
 Size
 Connection
 Price Each

 20I 8910
 BCOCW16
 11/2" x 16"
 Slip Joint Connection
 22 Gauge
 \$ 62.29

CENTER OUTLET SINK WASTE CONNECTION

DIRECT CONNECTION • CHROME PLATED BRASS • ZINC NUTS • 4" TAILPIECE • LESS BAFFLE

SSC No. Manuf. No. Size Connection Price Each 20I 9010 **145306**/2123A 11/2" x 16" Direct Connection 22 Gauge \$63.54

THREE PART END OUTLET SINK WASTE

SLIP JOINT CONNECTION • CHROME PLATED BRASS • INCLUDES 2 TEES, 5 ZINC NUTS, & 5 RUBBER WASHERS

SSC No. Manuf. No. Size Connection Price Each 20I 9310 **109-20-1** 11/2" x 24" Slip Joint Connection 20 Gauge \$ 448.97

CHROME PLATED TUBULAR BRASS

WASTE ARM FOR CENTER OUTLET WASTE CONNECTIONS SLIP JOINT CONNECTIONS · CHROME PLATED BRASS · MAXIMUM WORKING PRESSURE UP TO 10 PSI

SSC No. Manuf. No. Size Connection Price Each 201 9670 2137B-1 1¹/2" x 11" For 24" Center Connection \$ 55.22 Budget 201 9690 2137C-1 11/2" x 15" For 16" Center Connection **Budget** 39.95



		TO END DIS	SPOSAL KIT ES 2 ZINC NUTS & 2 RUBB	ER WASHERS		100-20-1
SSC No.	Manuf. No.	Size			Price Each	
201 9210	100-20-1	11/2" x 13"	Center To End	20 Gauge	\$ 85.79	

D10001- 1677002 Dishwasher/Disposal Connection With 2 Clamps \$ 2.60



	45° DOUE		JOINT ELE	BOW
SSC No.	Manuf. No.	Size	Price Each	
201 9530	SR45-114	1 1/4"	\$ 25.57	
201 9550	SR45-112	1 ¹ /2"	25.85	

	SLIP JOI CHROME PLATE		CAST BRASS	
SSC No.	Manuf. No.	Size	Price Each	100
201 9630	SRT-112	11/2"	\$35.27	

		BLE SLIP ED BRASS • 22 0	
SSC No.	Manuf. No.	Size	Price Each
201 9570	SRE-114	1 ¹ /4"	\$ 24.96
201 9590	SRE-112	11/2"	25.92

	SLIPNUT W	ITH WAS	HER	
SSC No.	Manuf. No.	Size	Price Each	
20H 0217	300-D	1/2" X 3/8"	\$.84	
20H 0220	SJNBW114	1 ¹ / ₄ " x 1 ¹ / ₄ "	\$ 3.68	
20H 0230	SJNBW112-114	1 ¹ / ₂ " x 1 ¹ / ₄ "	\$ 3.55	
20H 0250	SJNBW112	1 ¹ /2" x 1 ¹ /2"	4.07	
20H 0260	T78-020	2" x 2"	\$ 3.57	

	TWIN FL		TEE FOR SLIP JOINT END	OUTLET WASTE	
SSC No.	Manuf. No.	Size		Price Each	_
201 9190	2185-1	1 1/2"	For End Outlet Waste	\$ 70.44	

	TUBE BA		FOR SLIP JOINT CENTER	OUTLET WASTE	
SSC No.	Manuf. No.	Size		Price Each	
201 9720	2186-1	11/2"	For Center Outlet Waste	\$ 98.83	



December 1, 2023

DRAINS & OVERFLOWS

CHROME PLATED FAUCET HOLE COVER

SSC No. Manuf. No. Price Each **FHC134** 201 8790 13/4" OD \$3.36



3 PIECE HEAVY FAUCET HOLE COVER

SSC No. Manuf. No Size Price Each 2" 201 8810 FHCH₂ Polished Stainless Steel 3.82 Screw In Type



STAINLESS STEEL COMMERCIAL LAVATORY GRID DRAIN

WITH MACK WASHER & BRASS LOCKNUT

SSC No. Manuf. No. Tailpiece Price Each 0512500 11/4" x 6" \$ 25.99 201 1450 Chrome Plated 0512500 17 Gauge



SSC No. Manuf. No. Tailpiece Price Each 201 1455 HSLD114 11/4" 17 Gauge Chrome Plated \$ 52.41 HSLD114



763K

BRASS PULL OUT PLUG DRAIN WITH OVERFLOW WITH OVERFLOW • WITH CHAIN & STOPPER

Manuf. No. Size Price Each

SSC No. 201 1630 POPB5 11/4" x 8" **Budget Brass** \$27.26 D70-103



SSC No. Manuf. No. Price Each 20G 4000 1405002 11/4" x 81/2" 17 Gauge Chrome Plated \$30.53

1405002

CAST BRASS BEEHIVE URINAL STRAINER LESS TAILPIECE WITH 41/4" OD X 1/16" MOUNTING WASHER & BRASS LOCKNUT

Manuf. No. Size Price Each

SSC No. 20H 1000 D45-000 Chrome Plated Brass 2" Caulk Connection \$54.79

continued on next page

SSC No.

201 1460

STRAINERS

STAINLESS STEEL FLAT DUPLEX SINK STRAINER

CHROME PLATED BRASS BODY & STAINLESS STEEL STRAINER WITH DIE CAST LOCKNUT WASHER

SSC No. Manuf. No. Price Each **FTSS212** 201 1910

For 2" To 21/2" Outlet Complete With Washer & Nut \$ 10.51



STAINLESS STEEL FLAT TOP GRID STRAINER

STAINLESS STEEL BODY & STRAINER WITH ZINC LOCKNUT •41/2" DIAMETER

SSC No Drilling Manuf. No. Price Each 201 3500 **FTSS412** 1¹/2" Strainer Less Tailpiece 4¹/2" Diameter \$ 19.36



JUNIOR DUO STAINLESS STEEL BASKET STRAINER

STAINLESS STEEL BODY & STRAINER WITH DIE CAST LOCKNUT • 11/2" THREADS • COMPLETE WITH WASHERS

SSC No. Manuf. No. Drilling Price Each 13/4" 201 2010 **JDBS** Strainer Less Tailpiece Fits 13/4" Bar Sink \$11.97



For More Information On These Products Or On Products Not Listed, Call Salina Supply Company At (785) 823-2221

DUO BASKET STRAINER CHROME PLATED CAST BRASS


SSC No. Manuf. No. Price Each 201 3550 **DBSM-CP**

\$70.48

FIT-ALL BASKET STRAINER STAINLESS STEEL REPLACEMENT BASKET

SSC No. Manuf. No. Price Each 201 1710 **RBAP** \$ 4.62





QUICK FIT STAINLESS STEEL BASKET STRAINER FRAME MOUNTS TO UNDERSIDE • FITS VIRTUALLY ALL SINKS • DURABLE STAINLESS CONSTRUCTION WITH BRASS NUT

SSC No. Manuf. No. Price Each 31/2" to 4" 20E 2310 **ECBS** Strainer Less Tailpiece Stainless Steel \$23.44

	DISPOSAL 3 ³ /8" FLANGE THR			
SSC No.	Manuf. No.	Color	Price Each	
201 3586	B03-001 /D9WH	Polar White	\$ 57.88	
201 3598	B03-004 /D9BN	Bone	57.88	

		SINK STRA • LESS TAILPIEC		
SSC No.	Manuf. No.	Color	Price Each	
201 3562	DBS-WH	Polar White	\$ 54.21	1
201 3574	DBS-AL	Bone	54 21	



December 1, 2023

TUBULAR PVC PLASTIC

PVC SLIP JOINT END OUTLET WASTE CONNECTION

WASTE CONNECTION WITH BAFFLE

 SSC No.
 Manuf. No.
 Size
 Price Each

 20L 4750
 EOCWU16
 11/2" x 16"
 End Outlet
 PVC
 \$ 8.56




PVC DIRECT CONNECTION DISPOSER KIT WITH ADJUSTABLE ARM

TELESCOPING ARM ADJUSTS UP TO 16" • POLY WASHERS & WING NUTS • DISPOSER WASHER • BAFFLE TEE • 6" TAILPIECE

 SSC No.
 Manuf. No.
 Size
 Price Each

 20L 4660
 EODKTT
 11/2" x 13"
 End Outlet
 PVC
 \$ 15.15





20L 7000

PVC SLIP JOINT NUT Manuf No. Size Price Each

SSC No. Manuf. No. Size Price Each 20L 4500 1109508 11/2" \$.80

	ANTI-SIPH ABS TRAP		
SSC No.	Manuf. No.	Size	Price Each

11/2" MIP

\$ 6.85

PV112



	PVC P-T	RAP LESS	ADAPTER SLII	JOINT		
SSC No.	Manuf. No.	Size			Price Each	
20L 4797	PT114	11/4"	P-Trap	PVC	\$ 3.18	

	PVC SLI	P JOINT P-TR	AP WITH ADAP	ER	
SSC No.	Manuf. No.	Size			Price Each
20L 4895	PT112	1 ¹ /2" x 1 ¹ /4"	P-Trap With Adapter	PVC	\$ 3.09

TUBULAR PVC PLASTIC

PVC SLIP JOINT S-TRAPS SSC No. Manuf. No. Size Price Each 20L 4780 \$T114 11/4" PVC \$ 6.57 20L 4955 \$T112 11/2" x 11/4" PVC 8.61 \$T112

For More Information On These Products Or On Products Not Listed, Call *Salina Supply Company* At (785) 823-2221

PVC TOE TOUCH BATH TUB WASTE KIT CHROME PLATED · ONE-HOLE FACE PLATES · BOLT HOLES ON TOP ELBOWS ARE PRE-THREADED

 SSC No.
 Manuf. No.
 Price Each

 20L 4794
 PTTWHK1
 Standard Half Kit
 PVC
 \$ 31.98



DB 9226

PVC TRIP LEVER TUBULAR BATH WASTE & OVERFLOW KIT FULL BATH WASTE KIT · WHITE POLYPROPYLENE WITH CHROME-FINISH STOPPER

 SSC No.
 Manuf. No.
 Size
 Price Each

 20L 4790
 DB 9226
 11/2" x 16"
 With Trip Lever
 PVC
 \$24.01

		F		
SSC No.	Manuf. No.	Size	Price Each	- Ni
20L 4800	ETOE14-6	1 ¹ /4" x 6"	\$ 5.69	- 14
				- 10
20L 4960	ETOE8	1 ¹ /2" x 8"	\$ 3.47	-
20L 4970	ETOE12	1 ¹ /2" x 12"	3.87	

	PVC FLANGED SINK TAILPIECES			
SSC No.	Manuf. No.	Size	Price Each	
20L 5005	SFST8	1 ¹ /2" x 8"	\$ 2.45	
20L 6000	SFST12	1 ¹ /2" x 12"	2.64	

		PVC SLIP	JOINT	
SSC No.	Manuf. No.	Size	Price Each	
20L 5000	ETDE16	1 ¹ /2"x 16"	\$ 4.56	

PVC DOUBLE FLANGED

		ILPIECE	GLD
SSC No.	Manuf. No.	Size	Price Each
20L 6020	SFST16	1 ¹ /2" x 16"	\$ 3.42

	PVC SLII	P JOINT DISHWA	SHER TAILPI	ECE	
SSC No.	Manuf. No.	Size		Price Each	
20L 6030	DBTSJ12	1 ¹ /2" x 8" x ¹ /2"	PVC	\$ 7.44	

December 1, 2023

202-1

208-3

227D-3



BRASS LEG TUB CHAIN & STOPPER BATH WASTE

FULL KIT WITH WASTE & OVERFLOW ASSEMBLIES & PIPE LENGTHS • FITS MOST 14" TO 16" TUB DEPTHS

 SSC No.
 Manuf. No.
 Size
 Price Each

 20I 0110
 202-1
 13/8"
 17 Guage
 Chrome Finish
 \$ 97.47

BRASS BUILT-IN TUB CHAIN & STOPPER BATH WASTE

FULL KIT WITH WASTE & OVERFLOW ASSEMBLIES & PIPE LENGTHS • FITS MOST 14" TO 16" TUB DEPTHS

 SSC No.
 Manuf. No.
 Size
 Price Each

 20I 0310
 208-3
 11/2"
 17 Guage
 Chrome Finish
 \$ 119.80

UNI-LIFT BRASS DIRECT FLOW DRAIN POP-UP BATH WASTE

FULL KIT • BRASS TUBULAR • EXPOSED PARTS CHROME PLATED • UNI-LIFT STOPPER

 SSC No.
 Manuf. No.
 Drain
 Price Each

 20I 0410
 227D-3
 11/2"
 17 Guage
 Brass With Chrome
 \$ 117.19

DOUBLE OFFSET LEG TUB SUPPLIES

WITH NUTS & WASHERS • OFFSET BEND FOR 33/8" TO 4" CENTERS

 SSC No.
 Manuf. No.
 Size
 Price Per Pair

 20I 0910
 OBS
 9/16" x 211/2"
 1/2" Chrome Plated Copper
 \$ 48.49

CHROME PLATED SHOWER ARM & FLANGE 11857 (PASCO) **CHROME PLATED BRASS** SSC No. Manuf. No. Length x Thread Price Each 201 6810 **SA12-6F** 6" x 1/2" Arm & Flange Chrome Plated \$ 15.30 201 6860 **SA12-8F** 8" x 1/2" Shower Arm Only Chrome Plated 13.42

BRASS SHOWER ELBOW FOR FIBERGLASS STALL

SECURES SHOWER ARM TO STALL • CAN BE USED WITH COPPER, IRON PIPE OR COMPRESSION FITTING

 SSC No.
 Manuf. No.
 Size Outlet x Inlet
 Price Each

 20G 0150
 1195
 Outlet End 1/2" FIP • Inlet End 1/2" CWT Or 1/2" MPT
 \$ 14.93

CONTOURED SHOWER ROD FOR 60" TUBS

Manuf. No. OD Length Price Each

S02-190 1" OD 5' Zinc Mounting Brackets Call For Price

FLANGES • FLOOR & CEILING PLATES

	SHALLOV CHROME PLAT		RN FL	.ANG	ES
SSC No.	Manuf. No.	Pipe Size	OD Pr	ice Each	
201 7910	1097/R394	1/4" CTS	³ /8" OD	\$.53	1097
201 8010	LPF012	3/8" CTS	1/2" OD	.57	
201 8030	LPF058	1/2" CTS	⁵ /8" OD	.48	
				LPF0	12
201 8080	LPF34	3/4" IPS	7/8" OD	\$.69	la Comment
SSC No.	Manuf. No.	Pipe Size	Outside Dia. Pr	Li ice Each	PF34
201 8050	LPF38	3/8" IPS	21/2"	\$.52	
201 8070	LPF12	1/2" IPS	21/2"	.56	LPF38

	SHOWI WITH SET S				
SSC No.	Manuf. No.	Pipe Size	Outside Dia.	Price Each	
201 8330	SAFS12	1/2" IPS	21/2"	\$ 4.93	

	DEEP E			
SSC No.	Manuf. No.	Size OD Tubular	Price Each	
201 8300	DBF0114	1 ¹ /4"	\$ 4.40	
201 8305	DBF0112	1 ¹ /2"	4.40	

	BELL PA	ATTERN ATED STEEL	FLAN	GES	0
SSC No.	Manuf. No.	Pipe Size	OD Pi	rice Each	SPARIN
201 8110	BF038	1/4"	³ /8" OD	\$ 1.89	
201 8130	BF012	3/8"	1/2" OD	1.89	BF038
201 8150	BF058	¹ /2" CTS	⁵ /8" OD	1.92	
201 8240	BF12	1/2" IPS		\$ 1.72	
					BF12
201 8270	BF0114	1 ¹ /4" OD		\$ 2.12	
201 8290	BF0112	1 ¹ /2" OD		1.86	BF0114

For More Information On These Products Or On Products Not Listed, Call *Salina Supply Co.* At (785) 823-2221

				CEILING PLATE STEEL • FLEXIBLE WITH S		GS
SSC No.	Manuf. No.	Pipe Size	Size OD	Outside Diameter	Price Each	
201 8505	FCPH012	3/8" CTS	1/2" OD	2 ¹ /8"	\$ 7.33	
201 8495	FCPH058	1/2" CTS	⁵ /8" OD	21/4"	7.66	
201 8500	FCPH078	³ /4" CTS	⁷ /8" OD	2 ¹ /2"	7.55	

			& CEILING PLATE OF STEEL • FLEXIBLE WITH SPRIN		NGS
SSC No.	Manuf. No.	Pipe Size	Outside Diameter	Price Each	
201 8510	2881	¹ /2" IPS	2 ¹ /4"	\$ 5.73	
201 8515	2882	³ /4" IPS	2 ³ /4"	5.87	2881
201 8520	2883	1" IPS	3 ¹ /4"	\$ 5.87	
201 8525	2884	1 ¹ /4" IPS	3 ¹ /2"	7.60	
201 8530	2885	1 ¹ /2" IPS	3 ⁷ /8"	\$ 7.47	
201 8535	2886	2" IPS	4 ¹ /2"	\$ 7.87	
201 8540	2890	3" IPS	5 ⁷ /8"	11.73	



December 1, 2023

CLOSET SUPPLIES • FAUCET CONNECTORS • DISHWASHER ELBOW

	CLOSET SUPPLIES ANGLE VALVE X 3/8" OD RISER			Brass 🏖 Craft		
SSC No.	Manuf. No.	Size		Wgt.	Price Each	
20J 1320	SCR1912DL	¹ /2" x 12"	With Loose Key Stop	1.2 Lbs	\$33.04	



	CLOSET ON 3/8" OD RISER • W	Bras	Brass **Craft		
SSC No.	Manuf. No.	Size	Wgt.	Price Each	
20J 8040	1-12DLC/N6-12	³ /8" x 12"	0.2 Lbs	\$ 4.74	

	TORY ONE PIECE RISERS	3	Bra	ss ≱ Craft	
SC No. Manuf. No	Size		Wgt.	Price Each	
20J 8490 1-12A	³/8" x 12"		0.2 Lbs	\$ 4.18	
0J 8520 1-20A	³ /8" x 20"		0.3 Lbs	5.90	
20J 8560 1-36A	³ /8" x 36 "		0.4 Lbs	15.89	
20J 8110 1A	Brass Lavatory Riser Cone	³/8" Solder		\$ 1.02	

CLOSET TAILPIECE ASSEMBLY STANDPIPE · NUT · FLANGE			C	Central Brass	90
SSC No.	Manuf. No.	Size	Wgt.	Price Each	
20H 0050	342	3/8"	0.3 Lbs	\$ 18.26	
20H 0060	SPA12	1/2"	0.3 Lbs	32.45	

	BRAIDED	STAINLESS STEEL FAUC	ET CONNECTOR	⊕ Fluidmaste	B1F
SSC No.	Manuf. No.	Size		Price Each	
20J 9010	B1F12	3/8" Compr. x 1/2" F.I.P. x 12" Long		\$ 5.46	
20J 9012	B1F16	3/8" Compr. x 1/2" F.I.P. x 16" Long		6.00	(a) 10
20J 9014	B1F20	³ /8" Compr. x ¹ /2" F.I.P. x 20 " Long		6.48	CARLO STATE OF THE
20J 9016	B1F30	³ /8" Compr. X ¹ /2" F.I.P. X 30 " Long		7.76	
20J 9018	B8F12	3/8" Compr. x 3/8" OD Copper Coupling x	12" Long	\$ 6.16	
20J 9016	B8F20	3/8" Compr. X 3/8" OD Copper Coupling X	20 " Long	7.04	B8F
20J 9020	B8F20	3/8" Compr. x 3/8" Compr. x 20" Long		\$ 7.78	
20J 9022	922420	1/2" IPF x 1/2" IPF x 20" Long Lea	d Free	\$ 5.87	
20J 9024	922420	³ /8" IPF x ³ /8" IPF x 20" Long Lea	d Free	4.52	22420

	BRAIDED S	TAINLESS STEEL FAUCET CONNECTOR		
SSC No.	Manuf. No.	Size	Price Each	64.5
20J 9300	LF69GHS-612	³ /8" O.D. X ³ /4" FHT	\$ 4.99	



CHROME PLATED BRASS FITTINGS

STRAIGHT STOP IPS X COMPR RISER OUTLET • MULTI TURN

SSC No. Manuf. No. Inlet x Outlet Price Each 20J 4610 **OR10XC** 3/8" IPS x 3/8" OD \$ 9.97



INLET ADAPTER

NOMINAL COMPRESSION INLET X OD UNION

SSC No. Manuf. No. Inlet x Outlet Price Each 20J 5010 C14C 5/8" x 3/8" OD \$8.31



1/4 TURN STRAIGHT STOP

FNPT X OD • BALL TYPE • NO LEAD • 125 CWP

Manuf. No. SSC No. Inlet x Outlet Price Each 20J 4711 114-703NL 1/2" FIP x 3/8" OD \$7.69



INLET ADAPTER

FEMALE IPS INLET X OD COMPRESSION OUTLET

Manuf. No. SSC No. Inlet x Outlet Price Each 20J 5410 12C 1/2" IPS x 3/8" OD



STRAIGHT STOP

CTS NOM SWEAT X OD OUTLET • MULTI TURN

SSC No. Manuf. No. Inlet x Outlet Price Each 20J 4760 **R14C** 1/2" x 3/8" OD \$ 13.83



INLET ADAPTER

NO LEAD • CHROME PLATED BRASS

SSC No. Manuf. No. Inlet x Outlet Price Each C68-66CP-LF 3/8" IPS X 3/8" OD 20J 5611



STRAIGHT STOP

OD INLET X OD OUTLET • MULTI TURN

SSC No. Manuf. No. Inlet x Outlet Price Each 114-201NL 20J 4001 3/8" OD x 3/8" OD \$7.50



INLET ADAPTER

MALE IPS INLET X OD COMPRESSION OUTLET

SSC No. Manuf. No. Inlet x Outlet Price Each 20J 5710 13C 1/2" IPS X 3/8" OD \$3.10



STRAIGHT STOP

OD X OD • NO LEAD • MULTI TURN • 125 CWP

SSC No. Inlet x Outlet Price Each 20J 4811 114-704NL 5/8" OD x 3/8" OD \$7.73



ELBOW INLET ADAPTER

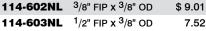
NOM COMPR INLET X OD COMPR OUTLET

SSC No. Manuf. No. Inlet x Outlet Price Each 20J 5110 5/8" X 3/8" OD C19 \$ 9.34



1/4 TURN ANGLE STOP FNPT X OD • NO LEAD • 125 CWP

SSC No. Manuf. No. Inlet x Outlet Price Each 3/8" FIP x 3/8" OD 20J 4311 114-602NL \$ 9.01





ELBOW INLET ADAPTER FEMALE IPS INLET X OD COMPR OUTLET

SSC No. Price Each Manuf. No. Inlet x Outlet 20J 6730 70-6-8X C 1/2" IPF X 3/8" OD \$ 6,49



1/4 TURN ANGLE STOP

OD X OD · NO LEAD · 125 CWP

20J 4411

SSC No Manuf. No. Inlet x Outlet Price Each 20J 4511 114-604NL ⁵/8" OD x ³/8" OD



ELBOW INLET ADAPTER NOM SWEAT INLET X OD COMPR OUTLET

DUAL TEE ADAPTER MALE X MALE X FEMALE • NO LEAD

C74251LF 3/8" X 3/8" X 1/4"

Manuf. No.

SSC No. Manuf. No. Inlet x Outlet Price Each 1/2" CTS X 3/8" OD 20J 6810 19C \$ 7.91



ANGLE STOP

IPS NOM SWEAT X OD OUTLET • MULTI TURN

SSC No Manuf. No. Inlet x Outlet Price Each 1/2" IPS x 3/8" OD 20J 4570 R₁₉XC \$8.31



SSC No

20J 5008

DUAL OUTLET VALVE

OD X OD X OD

COMPR STOP • MULTI TURN • NO LEAD SSC No Manuf, No.

20J 1001 114-404NL 5/8" x 3/8" x 3/8" \$ 9.08



continued on next page





Price Each

CHROME PLATED BRASS FITTINGS • WATER HAMMER ARRESTORS

ANGLE STOP FOR PEX

PEX X OD • NO LEAD • 1/4 TURN • 125 CWP

Manuf. No. SSC No. Price Each 20J 4026 114-609NL 3/8" PEX X 1/2" OD \$7.09

ANGLE STOP FOR ICE MAKER

20J 4061 114-615NL 1/2" PEX X 1/4" OD \$ 10.21

STRAIGHT STOP FOR PEX

PEX X OD • NO LEAD • MULTI TURN • 125 CWP

SSC No Manuf No. Price Fach 114-709NL 1/2" PEX X 3/8" OD 20J 4051 \$ 6.51



STRAIGHT STOP FOR PEX

PEX X OD • NO LEAD • 1/4 TURN • 125 CWP

SSC No. Manuf. No. Size Price Each **114-715NL** ¹/2" PEX X ¹/4" OD 20J 4062



INSTALOC PUSH FIT STOP

NOM PUSH CONNECT X OD . NO LEAD . 1/4 TURN

SSC No. Manuf. No. Price Each 114-913NL 1/2" CTSC x 3/8" OD \$ 14.86 20J 4126



INSTALOC PUSH FIT ANGLE STOP

NOM PUSH CONNECT X OD • NO LEAD • 1/4 TURN

SSC No Manuf. No. Size Price Each 20J 4101 114-903NL 1/2" x 3/8" OD \$ 14.85



¹/4 TURN STRAIGHT BALL STOP

FEMALE IPS INLET X OD COMPRESSION OUTLET

SSC No. Manuf. No. Price Each 20J 3500 KTR12XC 1/2" IPS x 3/8" OD \$ 27.95



1/4 TURN ANGLE BALL STOP

CPVC X OD COMPRESSION . NO LEAD . 1/4 TURN

SSC No. Manuf. No. Price Each 20J 4601 114-607NL 1/2" CPVC x 3/8" OD \$ 11.10



1/4 TURN ANGLE BALL STOP FEMALE IPS INLET X OD COMPRESSION OUTLET

SSC No. Manuf. No.

20J 3650 KTR17XC 1/2" IPS x 3/8" OD



1/4 TURN STRAIGHT BALL STOP

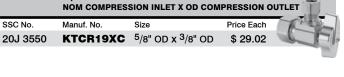
NOM COMPRESSION INLET X OD COMPRESSION OUTLET

SSC No. Price Each KTCR14XC 5/8" OD x 3/8" OD 20J 3600 \$ 30.68



1/4 TURN ANGLE BALL STOP

SSC No. Manuf. No. Size Price Each



6.35

Sioux Chief

LEAD FREE EASY CONNECT TEE

3/8" F COMP X 3/8" M COMP X 1/4" M COMP

SSC No. Manuf. No. Price Each 20J 5008 ECT38-38-14 3/8" F COMPRESSION X 3/8" M COMPRESSION X 1/4" M COMPRESSION \$ 6.05 3/8" F COMPRESSION X 3/8" M COMPRESSION X 3/8" M COMPRESSION



ADD-A-LINE FULL-SLIP VALVE TEES

ONE PIECE • FORGED BRASS

ECT38-38-38

SSC No.	Manuf. No.	Size	Price Each
20J 3700	601-G20CV	⁵ /8" OD COMPRESSION X ¹ /4" FSWT/MIP THREAD, CLAMSHELL	\$ 38.16
20J 3800	601-G30CV	⁷ /8" OD COMPRESSION X ¹ /4" FSWT/MIP THREAD, CLAMSHELL	49.66



	THREADE	WATTS [®] REGULATOR			
SSC No.	Manuf. No.	Size	Height x Width		Price Each
50F 8775	LF15M2-A	1/2"	5 ¹ /2" x 1 ⁷ /16"	Lead Free	\$ 36.50

7¹/2" x 1⁷/8" 3/4" 50F 8776 LF15M2-B Lead Free 57.78



20J 5009